Community Library





Addressing a need

The project is a product of two major factors:

- •The <u>need of space and resources</u> of the actual Information Center, currently housed at the high-school building in a limited area, located at a third level which makes it handicapped unfriendly.
- •IENAC's vision of <u>WASC accreditation process</u> and the importance of investment in learning assets as we get close to achieve this **international recognition**.

A benefit for everybody

CETYS is located at a growing population zone, with high diversity of families from different income levels.

- •The new library will be **open for anyone** who needs information resources.
- •We have identified at least <u>15 schools</u> within CETYS' surrounding area, all of their students will have access to the Community Library.
- •<u>Technology</u> will allow us to give service to users from other communities (Internet, databases).
- •Note: Beyond its main commitment with human development through education, CETYS has always been involved in community projects.







Layout







Project overview

w

- •Total and free of charge access to the community.
- •Three level building, located at the heart of the Campus.
- •Total surface of construction:15,260 sqft., built in 10 months.
- •Storage capacity: 52,000 books.
- •Occupants capacity: 350 people.
- •200,000+ visits per year, including website visits (Forecast).
- •Total Investment: \$1'200,000 dlls.
- •Features: Handicapped friendly access, video surveillance system, fire extinguishing system, wi-fi infrastructure (internet).









Timeline

Layout

Project status





Project timeline / milestones

2005 Need awareness and feasibility analysis

2006-2007 Project development; initially considered in two constructive phases

2006-2009 Fundraising effort

2007-2008 Several meetings with Fundación Ensenada

2008 (February) Ground breaking ceremony and construction beginning

2008 (June) Receipt and investment of Fundación Ensenada gift. \$187,500dlls

2008 (July) IENAC's decision to go straight to the second phase, this meant a harder fundraising effort and a pledge of \$400,000dlls directly from our Trustees


2008 (December) End of construction, equipment installation

2009 (April 28) Opening ceremony





















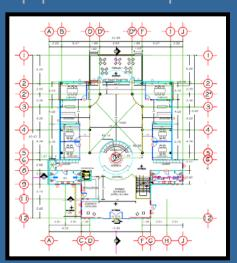
Project layout

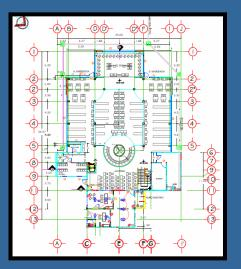
1st level. Main book display, operative zone, reference station, individual and group reading area, photocopy stations, audiovisual room(20 users), computer stations, archive space, technological features such: Digitalization or archive scanning service, map library, newspaper Library.

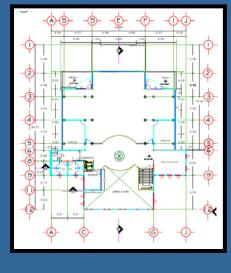
2nd level. <u>Main entrance</u> with Lobby area for reception and exhibitions (Community Pavilion), reading terrace, book display, photocopy and office supply's store, reference station, reserved material area, group study rooms.

3rd level. <u>Interactive learning room</u>, Mexico-India Center, finance laboratory, media laboratory.

All levels include internet and database access, elevator, restrooms, safety equipment and a spectacular ocean view.



















Project status

With a finished construction, the challenge is to fully equip the library.

Our capital campaign to achieve it sets a \$150,000dlls. goal.

This represents a double challenge because we have already reached most of the possible donors, some of them contributed more than once.















- Book shelving
- Computers
- •Flat screens
- Chairs and tables
- México-India Center
- Finance laboratory









